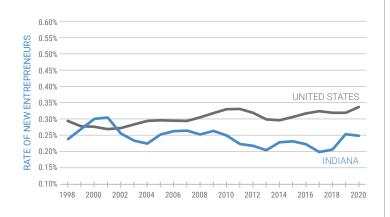
ENTREPRENEURSHIP IN 2020: INDIANA SNAPSHOT

Entrepreneurship is important for job creation, innovation, and the economy. This brief provides a snapshot of various indicators related to early-stage entrepreneurial activity in Indiana.

How many people are becoming entrepreneurs?

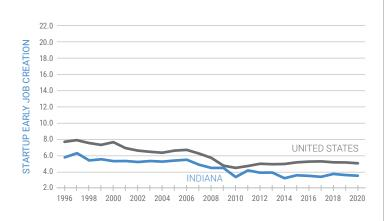
Since 2002, the rate of new entrepreneurs in Indiana has been below the national rate.



In Indiana, the rate of new entrepreneurs in 2020 was 0.25% meaning that **2.5 out of every 1,000 adults became new entrepreneurs, on average, in a given month.** This compares to 0.34% nationally.

How many jobs are created by new businesses?

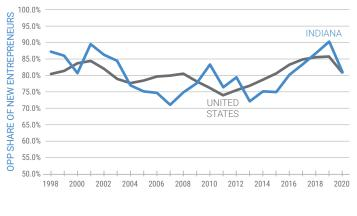
Since 1996, the number of jobs created by startups in Indiana has been below the national level.



There were **3.5 jobs created by startups per 1,000 people in Indiana in 2020**, compared to 5.0 jobs created by startups at the national level.

How many new entrepreneurs created their business out of opportunity?

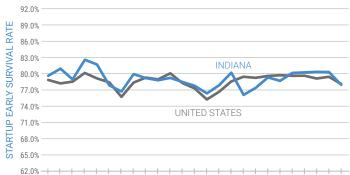
The opportunity share of new entrepreneurs was higher in Indiana compared to the rest of the nation in 2020.



The opportunity share of new entrepreneurs was **81.0% in Indiana in 2020**, compared to 80.9% nationally

How many businesses survive their first year?

In recent years, the share of startups that survive at least one year in Indiana has been similar to the national level.



1996 1998 2000 2002 2004 2006 2008 2010 2012 2014 2016 2018 2020

In 2020, **78.0% of startups in Indiana survived at least one year**, compared to 78.1% of startups at the national level.

ABOUT THE DATA: Each of the indicators presented above come from the Kauffman Early-Stage Entrepreneurship Indicators. The rate of new entrepreneurs and the opportunity share of new entrepreneurs are calculated using 3-year moving averages. Startup early job creation and startup early survival rates are based on data from March 2020, and do not reflect the full effects of the pandemic. To learn more about trends in entrepreneurship Indicators, kay from United States, visit indicators, kay from March 2020, and do not reflect the full effects of the pandemic. To learn more about trends in entrepreneurship In Indiana, as well as the rest of the United States, visit indicators, kay from March 2020, and the four share the full effects of the United States, visit indicators, kay from March 2020, and the four share the full effects of the United States, visit indicators, kay from March 2020, and the four share the full effects of the United States, visit indicators, kay from March 2020, and the four share the full effects of the United States, visit indicators, kay from March 2020, and the four share the full effects of the United States, visit indicators, kay from March 2020, and the four share the full effects of the United States, visit indicators, kay from March 2020, and the four share the full effects of the United States, visit indicators, kay from March 2020, and the four share the full effects of the United States, visit indicators, kay from March 2020, and the four share the full effects of the United States, visit indicators, kay from March 2020, and the four share the full effects of the Part of the United States, visit indicators, kay from March 2020, and the four share the four share the full effects of the Part of the Pa

EWING MARION KAUFFMAN FOUNDATION

This is a publication of the Ewing Marion Kauffman Foundation utilizing content and data from multiple sources and external contributors. Every effort has been made to verify the accuracy of the information contained herein and is believed to be correct as of the publication date. Nonetheless, this material is for informational purposes, and you are solely responsible for validating the applicability and accuracy of the information in any use you make of it.